# **Needle Valve**

# High Pressure Cone & Thread 60,000 psi, 100,000 psi, 150,000 psi

30SC, 43SC, 30VM, 40VM, 60VM, 100VM, and 150V Series



# Principle of Operation:

Since 1945, Parker Autoclave Engineers (PAE) has designed and built premium quality valves, fittings and tubing. Our valves are designed specifically for use with High or Ultra High Pressure Fittings and Tubing for the most efficient flow path possible using Cone & Thread style connections. Designed in accordance with ASME 31.3 Chapter IX High Pressure Piping standards.

# High Pressure Valve (to 60,000 psi) Features:

- Cryogenic or High Temperature Rated -423° to 1200°F (-252° to 650°C) with options
- Manufactured with UNS S31600 cold worked 316 stainless steel made to PAE proprietary standard
- Various designs cover valve sizes 1/4" to 1" that use the "F" Series Connections (see Tools & Installation)
- · Non-Rotating stem prevents stem/seat galling
- Metal-to-metal seating achieves bubble-tight shut-off, longer stem/seat life in abrasive flow, greater durability for repeated on/off cycles and excellent corrosion resistance
- For dependable stem and body sealing 30SC, 43SC, and 30VM valves are furnished with PTFE or PTFE glass packing; the 40VM and 60VM valves feature nylon/leather/nylon packing below threads and all can be used on liquids and gases
- Choice of Vee (Shutoff) or Regulating (Flow Control) stem tips available with optional N-Dura or Stellite material options for severe service

# Series 100VM: Pressures to 100,000 psi (6900 bar) features:

- · Cold-worked type 316 or 15-5PH stainless steel body with aluminum bronze packing gland and on-rotating stem
- Nylon/leather/nylon packing below stem threads
- Sizes from 1/4" to 9/16" that use the "F\*\*\*C100" Series Connections (see Tools & Installation)

# Series 150V: Pressures to 150,000 psi (10340 bar) features:

- Cylindrical body of high strength 15-5PH stainless steel with aluminum bronze packing gland. Tool steel non-rotating stem with replaceable seat of nickel maraging steel. Stem must be actuated with torque wrench see page 22 for torque values
- Wedge-type PTFE and leather packing below stem threads with beryllium-copper Parker Autoclave Anti-Extrusion Back up Rings
- Designed for use with 5/16" 150 Ksi tubing only, Vee stem tip (Shutoff) only

Parker Autoclave Engineers valves are complemented by a complete line of high pressure fittings and tubing. Traceability is ensured by use of heat and purchase order codes etched on valve body that also include model number, MAWP rating, and material type references. All valves include connection collar and gland nut unless requested otherwise.





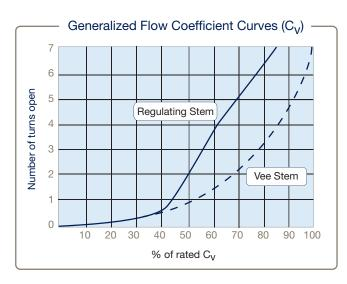
# 30SC/43SC Series: Pressures to 43,000 psi (2965 bar) For use with 1" High Pressure Tubing w/.438" ID



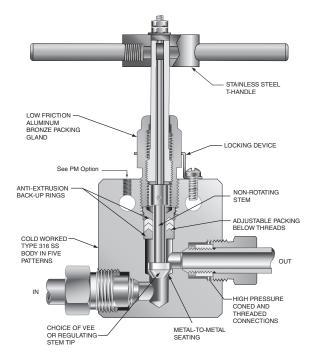
Tube Outside Diameter Size (inches)	Connection Type	Orifice Size Inches (mm)	Rated C <sub>V</sub> *	Pressure Rating psi (bar) @Room Temperature**
1 (30SC Series)	F1000C43	0.438 (11.12)	2.6	30,000 (2068)
1 (43SC Series)	F1000C43	0.438 (11.12)	2.6	43,000 (2965)

# Notes

- \* Cv values shown are for 2-way straight valve pattern. For 2-way angle patterns, increase CV value 50%. (Based on water). Formula for converting Cv to volumetric flow can be found in Technical Information section.
- \*\* Maximum Allowable Working Pressures decrease as temperatures increase see pressure/temperature rating guide in Technical Information section.



30SC and 43SC Series Flow Curve for Vee and Regulating Stem Valves



To ensure proper fit use Parker Autoclave tubing

# Valve Packing Options:

Standard Parker Autoclave Engineers valves with PTFE packing may be operated from 0°F (-17.8°C) to 450°F (232°C). High and Cryogenic temperature packing and/or extended stuffing box are available for service from -423°F (-252°C) to 1200°F (650°C) by adding the following suffixes to catalog order number:

- B Cryogenic trim materials and PTFE packing required when below 0°F (-18°C) to -100°F (-73°C)
- LT Extended stuffing box valve with PTFE packing and Cryogenic trim materials to -423°F (-252°C)
- TG Standard valve with PTFE-Glass packing -100°F (-73°C) to 600°F (316°C) (See also -B option above when below 0°F (-18°C)
- **GY** Standard valve with Graphite Yarn packing 32°F (0°C) to 800°F (427°C). Used when selecting HT option. (Note: 1" valve using graphite yarn packing has significant increase in torque needed to actuate valve at pressure. Contact factory with application detail for assistance.)
- HT Extended stuffing box valve with Graphite Yarn packing to 1200°F (650°C)

(See "Technical Brochure" for Pressure/Temperature effect on temperatures above ambient.)

For complete information on available stem types, optional connections and additional valve options, see pages 26-27 or contact your Sales Representative. 30SC & 43SC Series valves are furnished complete with connection components, unless otherwise specified. See High Pressure Fittings and Tubing brochure for compatible products.

### Building a Part Number: Example: 30SC16071 Example Part Number: **30SC** 16 07 1 XX Outside Diameter Tube Size Stem/Seat Valve Series Body Pattern Ordering Parameters/Options: Options Type Table Reference: (see below) С D Α В Ε

A - Valve Series			
30SC	High Pressure Needle Valve		
43SC	High Pressure Needle Valve		

B - Outs	3 - Outside Diameter Tube Size	
16	1"	

C - Ster	C - Stem/Seat Type					
07	Non-Rotating Vee Stem (on-off service)					
08	Non-Rotating Regulating Stem (tapered tip for regulating and shutoff)					
87	87 Vee Stem with Replaceable Seat (angle valve only)					
88 Regulating Stem with Replaceable Seat (angle valve only)						

**Notes:** Valves that have not been cycled for a substantial period of time may require higher initial actuation torque.

Valve Manuals can be found on our website at **www.Autoclave.com**, Connection, Running and Seating Torques can be found in the product manual or in our Tools and Installation Catalog Section.

D - Bod	D - Body Pattern				
1	Two-Way Straight				
2	Two-Way Angle				
3	Three-Way, Two on Pressure				
4	Three-Way, One on Pressure				
5	Three-Way, Two Stem Manifold Valve				

E - Opt	E - Options				
K	Antivibration Gland (replaces standard gland)				
В	All 316 SS Materials required when below 0°F (-18°C) (included in LT)				
LT	Low Temperature Extension (to -423°F) (includes PTFE packing)				
TG	PTFE Glass (25%) Packing (to 600°F)				
GY	Graphite Yarn Packing (to 800°F) [GY Packing increases Handle Torque, contact factory]				
HT	High Temperature Extension (to 1200°F) (includes GY packing)				

Pneumatic Actuator Options - see Actuator brochure for Suffix Codes
Other materials available upon request. See Technical Brochure for list of common options.
See "Technical Brochure" for Pressure/Temperature effect on temperatures above ambient.

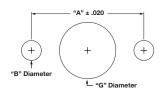
# Material of Construction:

Item #	Description	Material
1	Lock Nut	316 SS
2	Hex Socket Set Screw	300 Series SS
3	Locking Device	302 SS
4	Round Screw, #10-24	300 Series SS
5	Packing Washer	AMPCO 45
6	Packing	Teflon
7	Bottom Washer	316 SS
8	One Piece Stem	316 SS
9	Thrust Washer	17-4 PH
10	Handle	304 SS
11	Hub	316 SS
12	Sleeve	316 SS
13	Packing Gland	AMPCO 45
14	Thrust Washer	17-4 PH
15	Valve Body	316 SS
	Typical spare parts found in Repair Kits	

# 1 9 10 11 12 13 14 6 15 7 8

# Panel Hole Sizes:

Valva Siza	Inches					
Valve Size	А	В	Screw Size	G		
16	2.50	.22	#10-24	1.62		



Needle Valve Panel Mount

# Basic Repair Kits for 316 SS Material:

		Basic Repair Kit for 316 SS Material			
Stem Type		Outside Diameter Tube:			
		30SC 1"	43SC 1"		
2 Way Straight, 2 Way Angle 3 Way 2 On-Pressure, 3 Way 1 On-Pressure	VEE REG	R30SC1607 R30SC1608	R43SC1607 R43SC1608		
2 Way Paplaceable Seat and Stam	VEE	R30SC16872	R43SC16872		
2 Way, Replaceable Seat and Stem	REG	R30SC16882	R43SC16882		
2 May 2 Stom Manifold	VEE	R30SC16075	R43SC16075		
3 Way, 2 Stem Manifold	REG	R30SC16085	R43SC16085		

When ordering for valves bought with additional suffix options, please include those exact suffix codes when ordering repair kit. (Example: the stem for a manual valve is manufactured differently for a pneumatically actuated valve and the repair kit must include the exact actuator suffix codes).

Valve Manuals can be found on our website at www.Autoclave.com,

Connection, Running and Seating Torques can be found in the product manual or in our Tools and Installation Catalog Section.

# 30SC and 43SC Series Dimensions:

2 Way Straight					
			Catalog Number		
Stem Type	Stem Type VEE REG		30SC16071 30SC16081	43SC16071 43SC16081	
Outside	Diameter Tube		1 (25.40)	1 (25.40)	
Orific	e Diameter		0.438 (11.12)	0.438 (11.12)	
Dimen inches	sions: s (mm)	А	4.12 (104.65)	4.88 (123.96)	
		В	2.06 (52.32)	2.44 (61.96)	
		С	0.72 (18.28)	0.72 (18.28)	
	F	D	3.50 (88.90)	3.50 (88.90)	
G <sub>1、M</sub>	→⊢M	D1	2.75 (69.85)	2.75 (69.85)	
Ì Ņ ∏	G	E	4.44 (112.77)	4.44 (112.77)	
H T D	D <sub>1</sub>	F	10.24 (260.10)	10.23 (259.84)	
1	C	G	1.62 (41.15)	1.62 (41.15)	
<u> </u>	+B→		0.56 (14.22)	0.56 (14.22)	
A		Н*	8.61 (218.69)	8.61 (218.69)	
		М	1.25 (31.75)	1.25 (31.75)	
		N	1.12 (28.44)	1.12 (28.44)	
Block Thickness		1.75 (44.45)	2.25 (57.15)		

2 Way Angle				
			Catalog Number	
Stem Type	VEE REG		30SC16072 30SC16082	43SC16072 43SC16082
Outside	Diameter Tube		1 (25.40)	1 (25.40)
Orific	e Diameter		0.438 (11.12)	0.438 (11.12)
Dimen inches		Α	4.12 (104.65)	4.88 (123.96)
			2.06 (52.32)	2.44 (61.96)
		С	0.72 (18.28)	0.72 (18.28)
F		D	2.75 (69.85)	2.75 (69.85)
G <sub>1</sub> M	M G	D1	-	-
H +	T I	E	5.12 (130.04)	5.12 (130.04)
	-	F	10.24 (260.10)	10.23 (259.84)
<b>1</b>	+ C  +	G	1.62 (41.15)	1.62 (41.15)
	-B-	G1	0.56 (14.22)	0.56 (14.22)
<b>-</b> A-		Н*	9.29 (235.97)	9.29 (235.97)
		М	1.25 (31.75)	1.25 (31.75)
			1.12 (28.44)	1.12 (28.44)
Block Thickness		1.75 (44.45)	2.25 (57.15)	

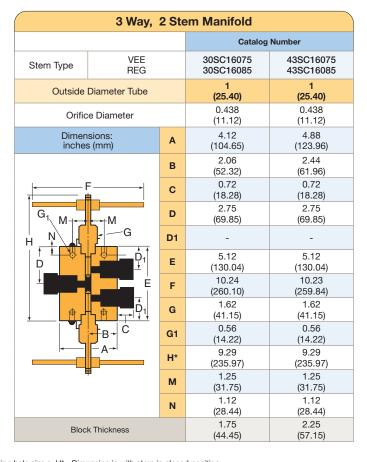


# 30SC and 43SC Series Dimensions:

	3 Way,	20	n Pressure	
			Catalog Number	
Stem Type	VEE REG		30SC16073 30SC16083	43SC16073 43SC16083
Outside [	Diameter Tube		1 (25.40)	1 (25.40)
Orifice	e Diameter		0.438 (11.12)	0.438 (11.12)
Dimens inches		Α	4.12 (104.65)	4.88 (123.96)
		В	2.06 (52.32)	2.44 (61.96)
		С	0.72 (18.28)	0.72 (18.28)
F	-	D	2.75 (69.85)	2.75 (69.85)
G <sub>1</sub> M	—⊢M	D1	-	-
H	-G	E	5.12 (130.04)	5.12 (130.04)
D D	D <sub>1</sub>	F	10.24 (260.10)	10.23 (259.84)
<b>1</b>	<u></u>	G	1.62 (41.15)	1.62 (41.15)
+		G1	0.56 (14.22)	0.56 (14.22)
-—A	⊢B→ ——	Н*	9.29 (235.97)	9.29 (235.97)
-		М	1.25 (31.75)	1.25 (31.75)
		N	1.12 (28.44)	1.12 (28.44)
Block Thickness		1.75 (44.45)	2.25 (57.15)	

3 Way, 1 On Pressure					
			Catalog Number		
Stem Type	Stem Type VEE REG		30SC16074 30SC16084	43SC16074 43SC16084	
Outside Diameter Tube		1 (25.40)	1 (25.40)		
Orifice Diameter		0.438 (11.12)	0.438 (11.12)		
Dimen: inches		Α	4.12 (104.65)	4.88 (123.96)	
		В	2.06 (52.32)	2.44 (61.96)	
		С	0.72 (18.28)	0.72 (18.28)	
F		D	2.75 (69.85)	2.75 (69.85)	
G <sub>1</sub> M	<u>-</u> HM	D1	-	-	
H N	G	E	5.12 (130.04)	5.12 (130.04)	
		F	10.24 (260.10)	10.23 (259.84)	
	+ C +	G	1.62 (41.15)	1.62 (41.15)	
\ \ \ \ \ \ \ \ \ \ \ \ \ \ \ \ \ \ \	<u> </u>	G1	0.56 (14.22)	0.56 (14.22)	
A	←B→	Н*	9.29 (235.97)	9.29 (235.97)	
		М	1.25 (31.75)	1.25 (31.75)	
		N	1.12 (28.44)	1.12 (28.44)	
Block	Block Thickness		1.75 (44.45)	2.25 (57.15)	

2 Way Angle Replaceable Seat				
		Catalog Number		
Stem Type	VEE REG		30SC16872 30SC16882	43SC16872 43SC16882
Outside Diameter Tube			1 (25.40)	1 (25.40)
Orific	e Diameter		0.438 (11.12)	0.438 (11.12)
Dimen: inches		Α	4.12 (104.65)	4.88 (123.96)
		В	2.06 (52.32)	2.44 (61.96)
-	-	С	0.72 (18.28)	0.72 (18.28)
		D	2.75 (69.85)	2.75 (69.85)
G <sub>1</sub> M	M —G	D1	4.41 (112.05)	4.39 (111.51)
H +		E	5.25 (133.35)	5.25 (133.35)
		F	10.24 (260.10)	10.23 (259.84)
	C - T	G	1.62 (41.15)	1.62 (41.15)
<u>'</u>		G1	0.56 (14.22)	0.56 (14.22)
A	←B→	Н*	11.33 (287.78)	11.31 (287.27)
		М	1.25 (31.75)	1.25 (31.75)
		N	1.12 (28.44)	1.12 (28.44)
Block Thickness			1.75 (44.45)	2.25 (57.15)





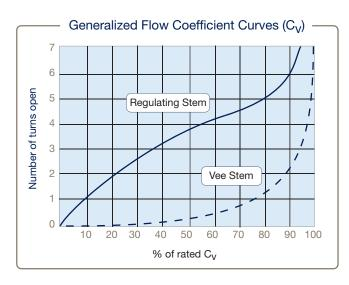
# 30VM Series: Pressures to 30,000 psi (2068 bar) Larger Orifice and Higher Cv than 60VM valves



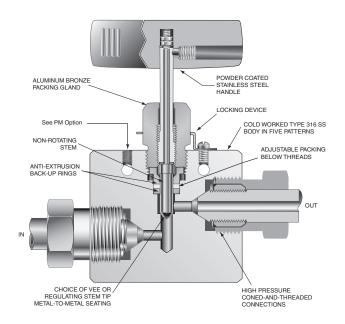
Tube Outside Diameter Size (inches)	Connection Type	Orifice Size Inches (mm)	Rated C <sub>V</sub> *	Pressure Rating psi (bar) @Room Temperature**
1/4	F250C	0.094 (2.39)	0.12	30,000 (2068)
3/8	F375C	0.125 (3.18)	0.23	30,000 (2068)
9/16	F562C	0.125 (3.18)	0.33	30,000 (2068)

# Notes

<sup>\*\*</sup> Maximum Allowable Working Pressures decrease as temperatures increase - see pressure/temperature rating guide in Technical Information section.



30VM Series Flow Curve for Vee and Regulating Stem Valves



To ensure proper fit use Parker Autoclave tubing

# Valve Packing Options:

Standard Parker Autoclave Engineers valves with PTFE glass packing may be operated from 0°F (-17.8°C) to 600°F (316°C). High and Cryogenic temperature packing and/or extended stuffing box are available for service from -423°F (-252°C) to 1200°F (650°C) by adding the following suffixes to catalog order number:

- B Cryogenic trim materials and PTFE glass packing required when below 0°F (-18°C) to -100°F (-73°C)
- LT Extended stuffing box valve with PTFE glass packing and Cryogenic trim materials to -423°F (-252°C)
- GY Standard valve with Graphite Yarn packing 32°F (0°C) to 800°F (427°C). Used when selecting HT option.
- HT Extended stuffing box valve with Graphite Yarn packing to 1200°F (650°C)

(See "Technical Brochure" for Pressure/Temperature effect on temperatures above ambient.)

<sup>\*</sup> Cv values shown are for 2-way straight valve pattern. For 2-way angle patterns, increase CV value 50%. (Based on water). Formula for converting Cv to volumetric flow can be found in Technical Information section.

For complete information on available stem types, optional connections and additional valve options, see pages 26-27 or contact your Sales Representative. 30VM Series valves are furnished complete with connection components, unless otherwise specified. See High Pressure Fittings and Tubing brochure for compatible products.

Building a Part Number: Ex	1				
Example Part Number:	30VM	4	07	1	XX
Ordering Parameters/Options:	Valve Series	Outside Diameter Tube Size	Stem/Seat Type	Body Pattern	Options
Table Reference: (see below)	А	В	С	D	E

A - Valve	e Series		
30VM High Pressure Needle Valve			

B - Outside Diameter Tube Size		
4	1/4"	
6	3/8"	
9	9/16"	

C - Ster	C - Stem/Seal Type		
07	Non-Rotating Vee Stem (on-off service)		
08	Non-Rotating Regulating Stem (tapered tip for regulating and shutoff)		
87	Vee Stem with Replaceable Seat (angle valve only)		
88	Regulating Stem with Replaceable Seat (angle valve only)		

**Notes:** Valve Manuals can be found on our website at **www.Autoclave.com**. Connection, Running and Seating Torques can be found in the product manual or in our Tools and Installation Catalog Section. Valves that have not been cycled for a substantial period of time may require higher initial actuation torque.

D - Bod	D - Body Pattern		
1	Two-Way Straight		
2	Two-Way Angle		
3	Three-Way, Two on Pressure		
4	Three-Way, One on Pressure		
5 Three-Way, Two Stem Manifold Valve			

E - Opti	ions
K	Antivibration Gland (replaces standard gland)
В	All 316 SS Materials required when below 0°F (-18°C) (included in LT)
LT	Low Temperature Extension (to -423°F) (includes PTFE Glass packing)
GY	Graphite Yarn Packing (to 800°F)
HT	High Temperature Extension (to 1200°F) (includes GY packing)
SOG	NACE MR0175 Material, Hardness Verification/Certificate
HYG	Hydrogen/Helium Cycle Life Upgrade/Seat Testing

Pneumatic Actuator Options - see Actuator brochure for Suffix Codes
Other materials available upon request. See Technical Brochure for list of common options.
See "Technical Brochure" for Pressure/Temperature effect on temperatures above ambient.

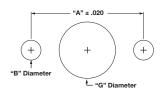
# Material of Construction:

Item #	Description	Material
1	Hex Nut	300 Series SS
2	Thrust Washer	17-4 PH
3	Stem Sleeve	316 SS
4	Vee Stem, (3/8" 30VM shown)	316 SS
5	Packing Washer	AMPCO 45
6	Packing	PTFE Glass
7	Bottom Washer	316 SS
8	Handle	316 SS
9	Packing Gland	AMPCO 45
10	Locking Device	302SS
11	Screw #10	18-8 SS
12	Valve Body	316 SS
13	Replaceable Seat	17-4PH
14	Seat Retainer	316 SS
	Typical spare parts found in Repair Kits	

# 1 2 3 4 10 11 11 5 6 7

# Panel Hole Sizes:

Valve Size		Inch	es	
	А	В	Screw Size	G
4 and 6	1.38	.22	#10-24	1.00
9	1.38	.22	#10-24	1.00



Needle Valve Panel Mount

<sup>\*</sup>Replaceable seat option is sold with two (2) seat surfaces 180° apart.

# Basic Repair Kits for 316 SS Material:

		Basic Repair Kit for 316 SS Material
Stem Type		Outside Diameter Tube:
		1/4", 3/8", 9/16"
2 Way Straight, 2 Way Angle 3 Way 2 On-Pressure, 3 Way 1 On-Pressure	VEE REG	R30VM7 R30VM8
2 Way, Replaceable Seat and Stem	VEE	R30VM872
2 Way, Neplaceable Seat and Stem	REG	R30VM882
2 Way 2 Stom Manifold	VEE	R30VM075
3 Way, 2 Stem Manifold	REG	R30VM085

When ordering for valves bought with additional suffix options, please include those exact suffix codes when ordering repair kit. (Example: the stem for a manual valve is manufactured differently for a pneumatically actuated valve and the repair kit must include the exact actuator suffix codes).

Valve Manuals can be found on our website at www.Autoclave.com,

Connection, Running and Seating Torques can be found in the product manual or in our Tools and Installation Catalog Section.

# **30VM Series Dimensions:**

2 Way Straight					
			Catalog		
Stem Type	VEE REG		30VM4071 30VM4081	30VM6071 30VM6081	30VM9071 30VM9081
Outside D	Diameter Tube		1/4 (6.35)	3/8 (9.53)	9/16 (14.29)
Orifice	Diameter		0.94 (2.39)	0.125 (3.18)	0.125 (3.18)
Dimens inches		Α	2.00 (50.80)	2.00 (50.80)	2.62 (66.55)
		В	1.00 (25.40)	1.00 (25.40)	1.31 (33.27)
		С	0.50 (12.70)	0.53 (13.46)	0.81 (20.57)
F F	<b>—</b>	D	1.50 (38.10)	1.50 (38.10)	1.56 (39.62)
G <sub>1</sub> , M <sub>1</sub>	→+ M	D1	1.12 (28.45)	1.12 (28.45)	1.12 (28.45)
HN	G	E	2.00 (50.80)	2.00 (50.80)	2.44 (61.98)
	<b>₽</b>	F	3.00 (76.20)	3.00 (76.20)	3.00 (76.20)
	- C -	G	1.00 (25.40)	1.00 (25.40)	1.00 (25.40)
		G1	0.22 (5.59)	0.22 (5.59)	0.28 (7.11)
, ,		Н*	4.62 (117.35)	4.68 (118.87)	5.06 (128.52)
		М	0.69 (17.53)	0.69 (17.53)	0.69 (17.53)
		N	0.38 (9.65)	0.38 (9.65)	0.38 (9.65)
Block Thickness		1.00 (25.40)	1.00 (25.40)	1.50 (38.10)	

2 Way Angle				
	Catalog			
Stem Type	VEE REG	30VM4072 30VM4082	30VM6072 30VM6082	30VM9072 30VM9082
Outside Diameter	Tube	1/4 (6.35)	3/8 (9.53)	9/16 (14.29)
Orifice Diamet	er	0.94 (2.39)	0.125 (3.18)	0.125 (3.18)
Dimensions: inches (mm)	A	2.00 (50.80)	2.00 (50.80)	2.62 (66.55)
	В	1.00 (25.40)	1.00 (25.40)	1.31 (33.27)
	С	0.50 (12.70)	0.53 (13.46)	0.81 (20.57)
_   ← F →	D	1.12 (28.45)	1.12 (28.45)	1.12 (28.45)
$G_1$ $M \rightarrow M$	D1	-	-	-
H N G	E	2.00 (50.80)	2.12 (53.85)	2.44 (61.98)
	₽ F	3.00 (76.20)	3.00 (76.20)	3.00 (76.20)
	E G	1.00 (25.40)	1.00 (25.40)	1.00 (25.40)
<u> </u>	G1	0.22 (5.59)	0.22 (5.59)	0.28 (7.11)
— B →	Н*	4.62 (117.35)	4.74 (120.40)	5.06 (128.52)
	М	0.69 (17.53)	0.69 (17.53)	0.69 (17.53)
	N	0.38 (9.65)	0.38 (9.65)	0.38 (9.65)
Block Thicknes	1.00 (25.40)	1.00 (25.40)	1.50 (38.10)	

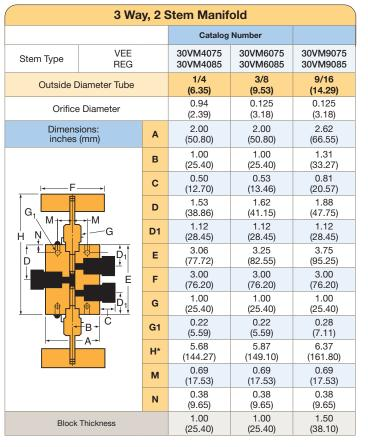


# 30VM Series Dimensions:

3 Way, 2 On Pressure					
			Catalog Number		
Stem Type	VEE REG		30VM4073 30VM4083	30VM6073 30VM6083	30VM9073 30VM9083
Outside D	iameter Tube		1/4 (6.35)	3/8 (9.53)	9/16 (14.29)
Orifice	Diameter		0.94 (2.39)	0.125 (3.18)	0.125 (3.18)
Dimens inches		A	2.00 (50.80)	2.00 (50.80)	2.62 (66.55)
		В	1.00 (25.40)	1.00 (25.40)	1.31 (33.27)
		С	0.50 (12.70)	0.53 (13.46)	0.81 (20.57)
F-		D	1.50 (38.10)	1.50 (38.10)	1.56 (39.62)
G <sub>1</sub> M <sub>1</sub>	++M	D1	1.12 (28.45)	1.12 (28.45)	1.12 (28.45)
HN	- G	E	2.12 (53.85)	2.50 (63.50)	2.88 (73.15)
	$\stackrel{\uparrow}{\bigcirc}_1$	F	3.00 (76.20)	3.00 (76.20)	3.00 (76.20)
	E C +	G	1.00 (25.40)	1.00 (25.40)	1.00 (25.40)
<b>—</b>	<u> </u>	G1	0.22 (5.59)	0.22 (5.59)	0.28 (7.11)
A	B→	Н*	4.74 (120.40)	5.12 (130.05)	5.49 (139.45)
		М	0.69 (17.53)	0.69 (17.53)	0.69 (17.53)
		N	0.38 (9.65)	0.38 (9.65)	0.38 (9.65)
Block Thickness		1.00 (25.40)	1.00 (25.40)	1.50 (38.10)	

3 Way, 1 On Pressure					
			Catalog		
Stem Type	VEE REG		30VM4074 30VM4084	30VM6074 30VM6084	30VM9074 30VM9084
Outside D	iameter Tube		1/4 (6.35)	3/8 (9.53)	9/16 (14.29)
Orifice	Diameter		0.94 (2.39)	0.125 (3.18)	0.125 (3.18)
Dimens inches		Α	2.00 (50.80)	2.00 (50.80)	2.62 (66.55)
		В	1.00 (25.40)	1.00 (25.40)	1.31 (33.27)
		С	0.50 (12.70)	0.53 (13.46)	0.81 (20.57)
F	F	D	1.12 (28.45)	1.12 (28.45)	1.12 (28.45)
G <sub>1</sub> , M <sub>+</sub>	→+ M	D1	-	-	-
HN	G	E	2.00 (50.80)	2.12 (53.85)	2.44 (61.98)
	<b>†</b>	F	3.00 (76.20)	3.00 (76.20)	3.00 (76.20)
	+ C +	G	1.00 (25.40)	1.00 (25.40)	1.00 (25.40)
		G1	0.22 (5.59)	0.22 (5.59)	0.28 (7.11)
A	A	Н*	4.62 (117.35)	4.74 (120.40)	5.12 (130.05)
	М	0.69 (17.53)	0.69 (17.53)	0.69 (17.53)	
		N	0.38 (9.65)	0.38 (9.65)	0.38 (9.65)
Block Thickness		1.00 (25.40)	1.00 (25.40)	1.50 (38.10)	

2 Way Angle Replaceable Seat						
			Catalog Number			
Stem Type	VEE REG		30VM4872 30VM4882	30VM6872 30VM6882	30VM9872 30VM9882	
Outside D	Diameter Tube		1/4 (6.35)	3/8 (9.53)	9/16 (14.29)	
Orifice	Diameter		0.94 (2.39)	0.125 (3.18)	0.125 (3.18)	
Dimens inches		Α	2.00 (50.80)	2.00 (50.80)	2.62 (66.55)	
	В	1.00 (25.40)	1.00 (25.40)	1.31 (33.27)		
Е	-1	С	0.50 (12.70)	0.53 (13.46)	0.81 (20.57)	
	D	1.12 (28.45)	1.12 (28.45)	1.12 (28.45)		
G <sub>1</sub> M	M L — G	D1	2.06 (52.32)	2.31 (58.67)	2.62 (66.55)	
	F	E	2.38 (60.45)	2.38 (60.45)	2.44 (61.98)	
H	TE TE	F	3.00 (76.20)	3.00 (76.20)	3.00 (76.20)	
	C -	G	1.00 (25.40)	1.00 (25.40)	1.00 (25.40)	
<u> </u>		G1	0.22 (5.59)	0.22 (5.59)	0.28 (7.11)	
A <del>- B →</del>	Н*	5.80 (147.32)	6.05 (153.67)	6.45 (163.83)		
	М	0.69 (17.53)	0.69 (17.53)	0.69 (17.53)		
		N	0.38 (9.65)	0.38 (9.65)	0.38 (9.65)	
Block	Thickness		1.00 (25.40)	1.00 (25.40)	1.50 (38.10)	



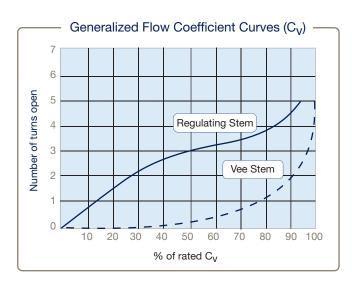
# **40VM Series:** Pressures to 40,000 psi (2760 bar) For use with 9/16" High Pressure Tubing w/ .250" ID



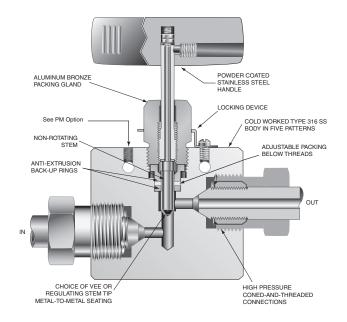
Tube Outside Diameter Size (inches)	Connection Type	Orifice Size Inches (mm)	Rated C <sub>V</sub> *	Pressure Rating psi (bar) @Room Temperature**
9/16	F562C40	0.109 (2.77)	0.28	40,000 (2760)

# Notes

 $<sup>^{\</sup>star\star}$  Maximum Allowable Working Pressures decrease as temperatures increase - see pressure/temperature rating guide in Technical Information section.



40VM Series Flow Curve for Vee and Regulating Stem Valves



To ensure proper fit use Parker Autoclave tubing

# Valve Packing Options:

Standard Parker Autoclave Engineers valves with nylon/leather/nylon packing may be operated from 40°F (4.4°C) to 230°F (110°C). Extended temperature packing is available for service from -423°F (-252°C) to 1200°F (650°C) by adding the following suffixes to catalog order number:

- B Cryogenic trim materials and PTFE Glass packing required when below 0°F (-18°C) to -50°F (-46°C)
- LT Extended stuffing box valve with PTFE Glass packing and Cryogenic trim materials to -423°F (-252°C)
- \*TG Standard valve with PTFE-Glass packing -50°F (-46°C) to 600°F (316°C) (See also -B option above when below 0°F (-18°C)
- **GY** Standard valve with Graphite Yarn packing 32°F (0°C) to 800°F (427°C). Used when selecting HT option.
- HT Extended stuffing box valve with Graphite Yarn packing to 1200°F (650°C)

Note: \*40VM and 60VM TG packing options supplied with PEEK/PTFE Glass/PEEK

(See "Technical Brochure" for Pressure/Temperature effect on temperatures above ambient.)

<sup>\*</sup> Cv values shown are for 2-way straight valve pattern. For 2-way angle patterns, increase CV value 50%. (Based on water). Formula for converting Cv to volumetric flow can be found in Technical Information section.

For complete information on available stem types, optional connections and additional valve options, see pages 26-27 or contact your Sales Representative. 40VM Series valves are furnished complete with connection components, unless otherwise specified. See High Pressure Fittings and Tubing brochure for compatible products.

Building a Part Number: Example: 40VM9071						
	Example Part Number:	40VM	9	07	1	XX
	Ordering Parameters/Options:	Valve Series	Outside Diameter Tube Size	Stem/Seat Type	Body Pattern	Options
	Table Reference: (see below)	А	В	С	D	Е

A - Valv	e Series
40VM	High Pressure Needle Valve

B - Out	side Diameter Tube Size
9	9/16"

C - Ster	C - Stem/Seat Type					
07	Non-Rotating Vee Stem (on-off service)					
08	Non-Rotating Regulating Stem (tapered tip for regulating and shutoff)					
87	Vee Stem with Replaceable Seat (angle valve only)					
88	Regulating Stem with Replaceable Seat (angle valve only)					

Notes: Valve Manuals can be found on our website at www.Autoclave.com.

Connection, Running and Seating Torques can be found in the product manual or in our Tools and Installation Catalog Section. Valves that have not been cycled for a substantial period of time may require higher initial actuation torque.

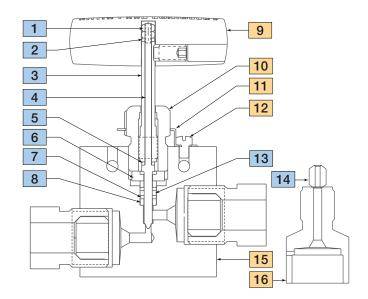
D - Bod	D - Body Pattern			
1	Two-Way Straight			
2	Two-Way Angle (required with replaceable seat option)			
3	Three-Way, Two on Pressure			
4	Three-Way, One on Pressure			
5	Three-Way, Two Stem Manifold Valve			

E - Opt	E - Options				
K	Antivibration Gland (replaces standard gland)				
В	All 316 SS Materials required when below 0°F (-18°C) (included in LT)				
LT	Low Temperature Extension (to -423°F) (includes PTFE Glass packing)				
TG	PTFE Glass (25%) Packing (-50° to 600°F)				
GY	Graphite Yarn Packing (to 800°F)				
HT	High Temperature Extension (to 1200°F) (includes GY packing)				

Actuator Options - see Actuator brochure for Suffix Codes
Other materials available upon request. See Technical Brochure for list of common options.
See "Technical Brochure" for Pressure/Temperature effect on temperatures above ambient.

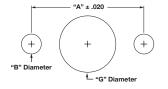
# Material of Construction:

Item #	Description	Material
1	Hex Nut	300 Series SS
2	Thrust Washer	17-4 PH
3	Stem Sleeve	304 SS
4	Vee Stem, (9/16" 40VM shown)	17-4 PH
5	Thrust Washer	17-4 PH
6	Backup Washer	17-4 PH
7	Packing	Nylon
8	Packing Washer	17-4 PH
9	Handle, 3"	Aluminum
10	Packing Gland	AMPCO 45
11	Locking Device	302 SS
12	Screw, #10	18-8 SS
13	Packing	Leather
14	Replaceable Seat	17-4 PH
15	Valve Body	316 SS
16	Seat Retainer	316 SS
	Typical apara parts found in Papair Kita	
	Typical spare parts found in Repair Kits	



# Panel Hole Sizes:

Valve Size		Inch	es	
vaive Size	А	В	Screw Size	G
4 and 6	1.38	.22	#10-24	1.00
9	1.38	.22	#10-24	1.00



Needle Valve Panel Mount



<sup>\*</sup>Replaceable seat option is sold with two (2) seat surfaces 180° apart.

# Basic Repair Kits for 316 SS Material:

		Basic Repair Kit for 316 SS Material
Stem Type		Outside Diameter Tube:
		9/16"
2 Way Straight, 2 Way Angle 3 Way 2 On-Pressure, 3 Way 1 On-Pressure	VEE REG	R40VM7 R40VM8
2 Way, Replaceable Seat and Stem	VEE	R40VM872
2 Way, Replaceable Seat and Stern	REG	R40VM882
2 May 2 Stom Manifold	VEE	R40VM075
3 Way, 2 Stem Manifold	REG	R40VM085

When ordering for valves bought with additional suffix options, please include those exact suffix codes when ordering repair kit. (Example: the stem for a manual valve is manufactured differently for a pneumatically actuated valve and the repair kit must include the exact actuator suffix codes). Valve Manuals can be found on our website at www.Autoclave.com,

Connection, Running and Seating Torques can be found in the product manual or in our Tools and Installation Catalog Section.

# **40VM Series Dimensions:**

2 Way Straight			
		Catalog Number	
Stem Type	VEE REG		40VM9071 40VM9081
Outside	Diameter Tube		9/16 (14.29)
Orific	e Diameter		0.312 (7.93)
Dimen inches		Α	2.62 (66.55)
		В	1.31 (33.35)
		С	0.72 (18.29)
→ F	:	D	1.75 (44.45)
G <sub>1</sub> M₁←	←÷⊢M	D1	1.31 (33.32)
H N	G	E	2.50 (63.50)
	D <sub>1</sub>	F	3.00 (76.20)
D U	<u> </u>	G	1.00 (25.40)
	C + C		0.28 (7.11)
			5.01 (127.25)
		М	0.69 (17.53)
		N	0.38 (9.65)
Block Thickness		1.50 (38.10)	

2 Way Angle			
			Catalog Number
Stem Type	VEE REG		40VM9072 40VM9082
Outside I	Diameter Tube		9/16 (14.29)
Orific	e Diameter		0.312 (7.93)
Dimen- inches		Α	2.62 (66.55)
		В	1.31 (33.35)
		С	0.72 (18.29)
T - F		D	1.31 (44.45)
G <sub>1</sub> M <sub>1</sub>	<u>-</u> HM	D1	-
H N	- G	E	2.81 (71.37)
	<u> </u>	F	3.00 (76.20)
Û		G	1.00 (25.40)
<u> </u>	<u> </u>	G1	0.28 (7.11)
-A-	A		5.32 (135.13)
			0.69 (17.53)
		N	0.38 (9.65)
Block	Block Thickness		1.50 (38.10)

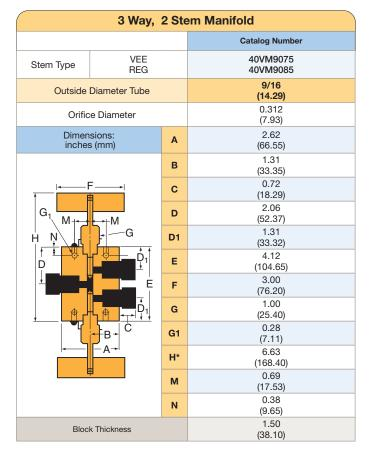


# **40VM Series Dimensions:**

3 Way, 2 On Pressure			
			Catalog Number
Stem Type	Stem Type VEE REG		40VM9073 40VM9083
Outside	Diameter Tube		9/16 (14.29)
Orific	e Diameter		0.312 (7.93)
Dimen inches		Α	2.62 (66.55)
		В	1.31 (33.35)
		С	0.72 (18.29)
F		D	1.75 (44.45)
G <sub>1</sub> M <sub>1</sub>	→M	D1	1.31 (33.32)
H N	- G	E	3.13 (79.38)
	$D_1$	F	3.00 (76.20)
<u> </u>	C +	G	1.00 (25.40)
1		G1	0.28 (7.11)
- Δ	B→		5.64 (143.13)
17 A		М	0.69 (17.53)
		N	0.38 (9.65)
Block	k Thickness		1.50 (38.10)

3 Way, 1 On Pressure			
		Catalog Number	
Stem Type VEE REG		40VM9074 40VM9084	
Outside Diameter Tube		9/16 (14.29)	
Orifice Diameter		0.312 (7.93)	
Dimensions: inches (mm)	A	2.62 (66.55)	
	В	1.31 (33.35)	
	С	0.72 (18.29)	
F — F	D	1.31 (44.45)	
$G_1$ $M_1 \leftarrow M$	D1	-	
H N G	E	2.81 (71.37)	
D D	F	3.00 (76.20)	
<del>-</del>	G	1.00 (25.40)	
, C 1-	G1	0.28 (7.11)	
A	H*	5.32 (135.13)	
	M	0.69 (17.53)	
	N	0.38 (9.65)	
Block Thickness		1.50 (38.10)	

2 Way Angle Replaceable Seat			
		Catalog Number	
Stem Type	VEE REG		40VM9872 40VM9882
Outside	Diameter Tube		9/16 (14.29)
Orific	e Diameter		0.312 (7.93)
Dimen inches		Α	2.62 (66.55)
		В	1.31 (33.35)
F		С	0.72 (18.29)
G <sub>1</sub> , M+	. 1.4	D	1.31 (33.35)
M M	M —G	D1	2.68 (68.07)
		E	2.63 (66.80)
	<u> </u>	F	3.00 (76.20)
	C   +	G	1.00 (25.40)
	D <sub>1</sub>	G1	0.28 (7.11)
			6.85 (173.99)
l-A B-l		М	0.69 (17.53)
		N	0.38 (9.65)
Block Thickness		1.50 (38.10)	



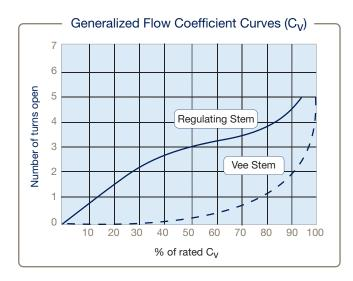
# 60VM Series: Pressures to 60,000 psi (4137 bar) Temperatures from -423°F to 1200°F (-253°C to 650°C)



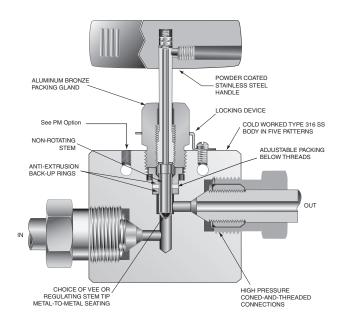
Tube Outside Diameter Size (inches)	Connection Type	Orifice Size Inches (mm)	Rated C <sub>V</sub> *	Pressure Rating psi (bar) @Room Temperature**
1/4	F250C	0.062 (1.57)	0.08	60,000 (4137)
3/8	F375C	0.062 (1.57)	0.09	60,000 (4137)
9/16	F562C	0.0789 (1.98)	0.14	60,000 (4137)

### Notes

<sup>\*\*</sup> Maximum Allowable Working Pressures decrease as temperatures increase - see pressure/temperature rating guide in Technical Information section.



60VM Series Flow Curve for Vee and Regulating Stem Valves



To ensure proper fit use Parker Autoclave tubing

# Valve Packing Options:

Standard Parker Autoclave Engineers valves with nylon/leather/nylon packing may be operated from 40°F (4.4°C) to 230°F (110°C). Extended temperature packing is available for service from -423°F (-252°C) to 1200°F (650°C) by adding the following suffixes to catalog order number:

- B Cryogenic trim materials and PTFE Glass packing required when below 0°F (-18°C) to -50°F (-46°C)
- LT Extended stuffing box valve with PTFE Glass packing and Cryogenic trim materials to -423°F (-252°C)
- \*TG Standard valve with PTFE-Glass packing -50°F (-46°C) to 600°F (315°C) (See also -B option above when below 0°F (-18°C)
- **GY** Standard valve with Graphite Yarn packing 32°F (0°C) to 800°F (427°C). Used when selecting HT option.
- HT Extended stuffing box valve with Graphite Yarn packing to 1200°F (650°C)

Note: 40VM and \*60VM TG packing options supplied with PEEK/PTFE Glass/PEEK

(See "Technical Brochure" for Pressure/Temperature effect on temperatures above ambient.)

<sup>\*</sup> Cv values shown are for 2-way straight valve pattern. For 2-way angle patterns, increase CV value 50%. (Based on water). Formula for converting Cv to volumetric flow can be found in Technical Information section.

For complete information on available stem types, optional connections and additional valve options, see pages 26-27 or contact your Sales Representative. 60VM Series valves are furnished complete with connection components, unless otherwise specified. See High Pressure Fittings and Tubing brochure for compatible products.

Building a Part Number: E	xample: 60VM407	1			
Example Part Number:	60VM	4	07	1	XX
Ordering Parameters/Options:	Valve Series	Outside Diameter Tube Size	Stem/Seat Type	Body Pattern	Options
Table Reference: (see below)	А	В	С	D	Е

A - Valv	e Series
60VM	High Pressure Needle Valve

B - Outside Diameter Tube Size		
4	1/4"	
6	3/8"	
9	9/16"	

C - Stem/Seat Type					
07	Non-Rotating Vee Stem (on-off service)				
08	Non-Rotating Regulating Stem (tapered tip for regulating and shutoff)				
87	Vee Stem with Replaceable Seat (angle valve only)				
88	Regulating Stem with Replaceable Seat (angle valve only)				

**Notes:** VValve Manuals can be found on our website at **www.Autoclave.com**. Connection, Running and Seating Torques can be found in the product manual or in our Tools and Installation Catalog Section. Valves that have not been cycled for a substantial period of time may require higher initial actuation torque.

# Material of Construction:

Item #	Description	Material
1	Hex Nut	300 Series SS
2	Thrust Washer	17-4 PH
3	Stem Sleeve	304 SS
4	Vee Stem	17-4 PH
5	Packing Gland	AMPCO 45
6	Thrust Washer	17-4 PH
7	Backup Washer	17-4 PH
8	Packing	Leather
9	Packing Washer	17-4 PH
10	Handle	316 SS
11	Screw, #10	18-8 SS
12	Locking Device	302 SS
13	Packing Washer	17-4 PH
14	Packing	Nylon
15	Body, (3/8" 60VM shown)	316 SS
16	Replaceable Seat	17-4 PH
17	Seat Retainer	316 SS
	Typical spare parts found in Repair Kits	
	Typical spare parts found in nepair Kits	

# Panel Hole Sizes:

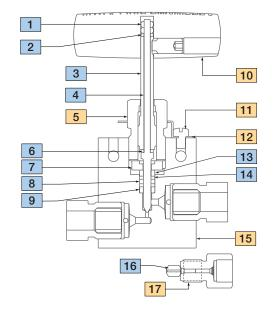
Valve Size	Inches					
valve Size	Α	В	Screw Size	G		
4 and 6	1.38	.22	#10-24	1.00		
9	1.38	.22	#10-24	1.00		

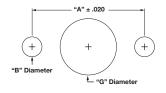
D - Bod	y Pattern
1	Two-Way Straight
2	Two-Way Angle
3	Three-Way, Two on Pressure
4	Three-Way, One on Pressure
5	Three-Way, Two Stem Manifold Valve

E - Opti	ions
K	Antivibration Gland (replaces standard gland)
В	All 316 SS Materials required when below 0°F (-18°C) (included in LT)
LT	Low Temperature Extension (to -423°F) (includes PTFE packing)
TG	PTFE Glass (25%) Packing (-50° to 600°F)
GY	Graphite Yarn Packing (to 800°F)
HT	High Temperature Extension (to 1200°F) (includes GY packing)
SOG	NACE MR0175 Material, Hardness Verification/Certificate
HYG	Hydrogen/Helium Cycle Life Upgrade/Seat Testing

Actuator Options - see individual brochures for Suffix Codes

Other materials available upon request. See Technical Brochure for list of common options. See "Technical Brochure" for Pressure/Temperature effect on temperatures above ambient.





Needle Valve Panel Mount

<sup>\*</sup>Replaceable seat option is sold with two (2) seat surfaces 180° apart.

# Basic Repair Kits for 316 SS Material:

		Basic Repair Kit for 316 SS Material		
Stem Type		Outside Diameter Tube:		
		1/4", 3/8", 9/16"		
2 Way Straight, 2 Way Angle 3 Way 2 On-Pressure, 3 Way 1 On-Pressure	VEE REG	R60VM7 R60VM8		
2 Way, Replaceable Seat and Stem	VEE	R60VM872		
2 Way, Neplaceable Seat and Stern	REG	R60VM882		
2 Way 2 Stom Manifold	VEE	R60VM075		
3 Way, 2 Stem Manifold	REG	R60VM085		

When ordering for valves bought with additional suffix options, please include those exact suffix codes when ordering repair kit. (Example: the stem for a manual valve is manufactured differently for a pneumatically actuated valve and the repair kit must include the exact actuator suffix codes).

Valve Manuals can be found on our website at www.Autoclave.com,

Connection, Running and Seating Torques can be found in the product manual or in our Tools and Installation Catalog Section.

# **60VM Series Dimensions:**

2 Way Straight					
			Catalog	Number	
Stem Type	VEE REG		60VM4071 60VM4081	60VM6071 60VM6081	60VM9071 60VM9081
Outside D	Diameter Tube		1/4 (6.35)	3/8 (9.53)	9/16 (14.29)
Orifice	Diameter		0.94 (2.39)	0.125 (3.18)	0.125 (3.18)
Dimens inches		A	2.00 (50.80)	2.00 (50.80)	2.62 (66.55)
		В	1.00 (25.40)	1.00 (25.40)	1.31 (33.27)
		С	0.50 (12.70)	0.53 (13.46)	0.72 (18.29)
F +		D	1.69 (42.93)	1.69 (42.93)	1.75 (45.45)
G <sub>1</sub> M <sub>+</sub>	→+ M	D1	1.31 (33.27)	1.31 (33.27)	1.31 (33.27)
HN	G	E	2.12 (53.85)	2.25 (57.15)	2.50 (63.50)
p + W	<b>₽</b>	F	3.00 (76.20)	3.00 (76.20)	3.00 (76.20)
<del> </del>	+ C +	G	1.00 (25.40)	1.00 (25.40)	1.00 (25.40)
- A	-B→	G1	0.22 (5.59)	0.22 (5.59)	0.28 (7.11)
, A	Н*	4.75 (120.65)	4.75 (120.65)	5.13 (130.30)	
	М	0.69 (17.53)	0.69 (17.53)	0.69 (17.53)	
	N	0.38 (9.65)	0.38 (9.65)	0.38 (9.65)	
Block	Thickness		1.00 (25.40)	1.00 (25.40)	1.50 (38.10)

2 Way Angle							
			Catalog				
Stem Type	VEE REG		60VM4072 60VM4082	60VM6072 60VM6082	60VM9072 60VM9082		
Outside D	Diameter Tube		1/4 (6.35)	3/8 (9.53)	9/16 (14.29)		
Orifice	Diameter		0.94 (2.39)	0.125 (3.18)	0.125 (3.18)		
Dimens inches		Α	2.00 (50.80)	2.00 (50.80)	2.62 (66.55)		
		В	1.00 (25.40)	1.00 (25.40)	1.31 (33.27)		
		С	0.50 (12.70)	0.53 (13.46)	0.72 (18.29)		
F-				D	1.31 (33.27)	1.31 (33.27)	1.31 (33.27)
G <sub>1</sub> M <sub>-1</sub>	→+ M	D1	-	-	-		
HN	G	E	2.38 (60.45)	2.62 (66.55)	2.81 (71.37)		
	<b>*</b>	F	3.00 (76.20)	3.00 (76.20)	3.00 (76.20)		
	F E	G	1.00 (25.40)	1.00 (25.40)	1.00 (25.40)		
<del>                                   </del>	<u> </u>	G1	0.22 (5.59)	0.22 (5.59)	0.28 (7.11)		
A	Н*	5.00 (127.00)	5.25 (133.35)	5.44 (138.14)			
	М	0.69 (17.53)	0.69 (17.53)	0.69 (17.53)			
N			0.38 (9.65)	0.38 (9.65)	0.38 (9.65)		
Block	Thickness		1.00 (25.40)	1.00 (25.40)	1.50 (38.10)		

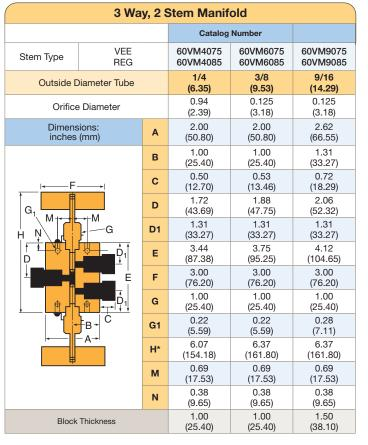


# **60VM Series Dimensions:**

3 Way, 2 On Pressure							
			Catalog	Number			
Stem Type	VEE REG		60VM4073 60VM4083	60VM6073 60VM6083	60VM9073 60VM9083		
Outside D	Diameter Tube		1/4 (6.35)	3/8 (9.53)	9/16 (14.29)		
Orifice	Diameter		0.94 (2.39)	0.125 (3.18)	0.125 (3.18)		
Dimens inches		A	2.00 (50.80)	2.00 (50.80)	2.62 (66.55)		
		В	1.00 (25.40)	1.00 (25.40)	1.31 (33.27)		
		С	0.50 (12.70)	0.53 (13.46)	0.72 (18.29)		
+ F-		D	1.69 (42.93)	1.69 (42.93)	1.75 (45.45)		
G <sub>1</sub> M <sub>1</sub>	→+ M	D1	1.31 (33.27)	1.31 (33.27)	1.31 (33.27)		
HN	- G	E	2.38 (60.45)	2.75 (68.86)	3.03 (76.96)		
	$\stackrel{\uparrow}{\triangleright}_1$		$D_1$	F	3.00 (76.20)	3.00 (76.20)	3.00 (76.20)
<u> </u>	C -	G	1.00 (25.40)	1.00 (25.40)	1.00 (25.40)		
<b>1</b>	0 12	G1	0.22 (5.59)	0.22 (5.59)	0.28 (7.11)		
	Н*	4.75 (120.65)	4.87 (123.70)	5.13 (130.30)			
		М	0.69 (17.53)	0.69 (17.53)	0.69 (17.53)		
		N	0.38 (9.65)	0.38 (9.65)	0.38 (9.65)		
Block	Thickness		1.00 (25.40)	1.00 (25.40)	1.50 (38.10)		

3 Way, 1 On Pressure												
			Catalog									
Stem Type	VEE REG		60VM4074 60VM4084	60VM6074 60VM6084	60VM9074 60VM9084							
Outside D	Diameter Tube		1/4 (6.35)	3/8 (9.53)	9/16 (14.29)							
Orifice	Diameter		0.94 (2.39)	0.125 (3.18)	0.125 (3.18)							
Dimens inches		Α	2.00 (50.80)	2.00 (50.80)	2.62 (66.55)							
				1.00 (25.40)	1.31 (33.27)							
		С	0.50 (12.70)	0.53 (13.46)	0.72 (18.29)							
F F		D	1.31 (33.27)	1.31 (33.27)	1.31 (33.27)							
G <sub>1</sub> M <sub>1</sub>	+M -G	G D D	→+ M	++M	++M	→+M	→+M	++M	D1	-	-	-
HN			E	2.38 (60.45)	2.62 (66.55)	2.81 (71.37)						
D D			<u> </u>	F	3.00 (76.20)	3.00 (76.20)	3.00 (76.20)					
	C +	G	1.00 (25.40)	1.00 (25.40)	1.00 (25.40)							
		G1	0.22 (5.59)	0.22 (5.59)	0.28 (7.11)							
	Н*	5.00 (127.00)	5.25 (133.35)	5.44 (138.18)								
		М	0.69 (17.53)	0.69 (17.53)	0.69 (17.53)							
		N	0.38 (9.65)	0.38 (9.65)	0.38 (9.65)							
Block	Block Thickness			1.00 (25.40)	1.50 (38.10)							

2 Way Angle Replaceable Seat							
			Catalog				
Stem Type	VEE REG		60VM4872 60VM4882	60VM6872 60VM6882	60VM9872 60VM9882		
Outside D	Diameter Tube		1/4 (6.35)	3/8 (9.53)	9/16 (14.29)		
Orifice	Diameter		0.94 (2.39)	0.125 (3.18)	0.125 (3.18)		
Dimens inches		Α	2.00 (50.80)	2.00 (50.80)	2.62 (66.55)		
		В	1.00 (25.40)	1.00 (25.40)	1.31 (33.27)		
,F		С	0.50 (12.70)	0.53 (13.46)	0.72 (18.29)		
		D	1.31 (33.27)	1.31 (33.27)	1.31 (33.27)		
G <sub>1</sub> M	M L — G	D1	2.12 (53.85)	2.36 (59.94)	2.68 (68.07)		
	D D			E	2.62 (66.55)	2.62 (66.55)	2.62 (66.55)
H					F	3.00 (76.20)	3.00 (76.20)
	C -	G	1.00 (25.40)	1.00 (25.40)	1.00 (25.40)		
		G1	0.22 (5.59)	0.22 (5.59)	0.28 (7.11)		
A  ←B →		Н*	6.28 (159.51)	6.52 (154.60)	6.90 (175.26)		
		М	0.69 (17.53)	0.69 (17.53)	0.69 (17.53)		
		N	0.38 (9.65)	0.38 (9.65)	0.38 (9.65)		
Block	Thickness		1.00 (25.40)	1.00 (25.40)	1.50 (38.10)		



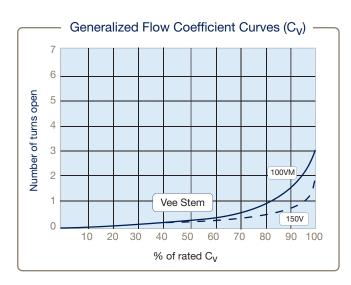
# 100VM & 150V Series: Pressures to 150,000 psi (10350 bar)



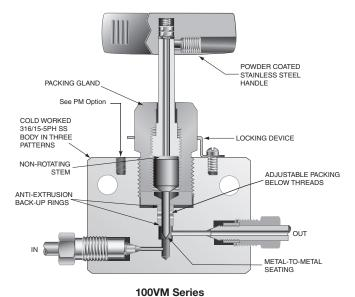
Tube Outside Diameter Size (inches)	Connection Type	Orifice Size Inches (mm)	Rated C <sub>V</sub> *	Pressure Rating psi (bar) @Room Temperature**
1/4 (100VM)	F312C150	0.062 (1.57)	0.09	100,000 (10350)
5/16 (100VM)	F312C150	0.062 (1.57)	0.09	100,000 (10350)
3/8 (100VM)	F312C150	0.062 (1.57)	0.09	100,000 (10350)
9/16 (100VM)	F562C	0.188 (4.75)	0.65	100,000 (10350)
5/16 (150V)	F312C150	0.062 (1.57)	0.06	150,000 (10342)

# Notes

<sup>\*\*</sup> For complete temperature ratings see pressure/temperature rating guide in Technical Information section.



100VM and 150V Series Flow Curve for Vee Stem Valves



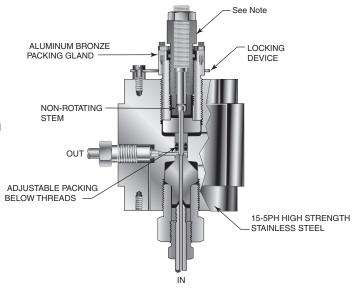
Note: 100VM9 Series comes with a T-Handle. To ensure proper fit use Parker Autoclave tubing

# Valve Packing Options:

Standard Parker Autoclave Engineers valves with nylon/ leather/nylon packing may be operated from 40°F (4.4°C) to 230°F (110°C).

Note: Stem must be actuated with 15/16" hex size torque wrench (offered in Tools and Installation Catalog)

Shut-off torque = 32 ft-lbf (force in excess could damage stem) Running torque = 26 ft-lbf



150V Series

 $C_V$  values shown are for 2-way straight valve pattern. For 2-way angle patterns, increase  $C_V$  value 50%. (Based on water)

For complete information on available stem types, optional connections and additional valve options, see pages 26-27 or contact your Sales Representative. 100VM Series valves are furnished complete with connection components, unless otherwise specified.

# Building a Part Number: Example: 100VM4071

Example Part Number:	100VM	4	07	1	XX
Ordering Parameters/Options:	Valve Series	Outside Diameter Tube Size	Stem/Seat Type	Body Pattern	Options
Table Reference: (see below)	А	В	С	D	Е

A - Valve Series					
100VM	ligh Pressure Needle Valve				
150V	High Pressure Needle Valve (5/16" 150Ksi tubing only)				

D - Body Pattern					
1	Two-Way Straight				
2 Two-Way Angle (Required for 150V valves)					

B - Outs	B - Outside Diameter Tube Size			
4	1/4"			
5	5/16"			
6	3/8"			
9	9/16" (this size requires -155 material option)			

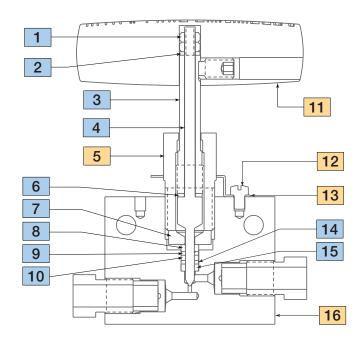
E - Options					
Pneumatic Actuator Options - see Actuator brochure for Suffix Codes					
-155	-155 15-5 PH material (mandatory for size 9 valve)				

C - Stem/Seat Type				
07	Non-Rotating Vee Stem (on-off service)			
87	87 Vee Stem with Replaceable Seat (angle valve only)			

**Notes:** Valve Manuals can be found on our website at **www.Autoclave.com**. Connection, Running and Seating Torques can be found in the product manual or in our Tools and Installation Catalog Section. Valves that have not been cycled for a substantial period of time may require higher initial actuation torque.

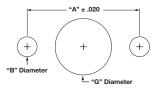
# Material of Construction (100VM):

Item #	Description	Material		
1	Hex Nut, #10-32	316 SS		
2	Thrust Washer	17-4 PH		
3	Stem Sleeve	304 SS		
4	Vee Stem, (3/8" 100VM shown)	MP35N		
5	Packing Gland	AMPCO 45		
6	Thrust Washer	17-4 PH		
7	Backup Washer	15-5 PH		
8	Packing Washer	Berylco		
9	Packing	Nylon		
10	Packing	Leather		
11	Handle 316			
12	Screw, #10 18-8 SS			
13	Locking Device	302 SS		
14	Packing	Nylon		
15	Packing Washer	Berylco		
16	Body, (3/8" 100VM shown)	316 SS		
•	Replaceable Seat	17-4 PH		
•	Seat Retainer 316 SS			



# Panel Hole Sizes:

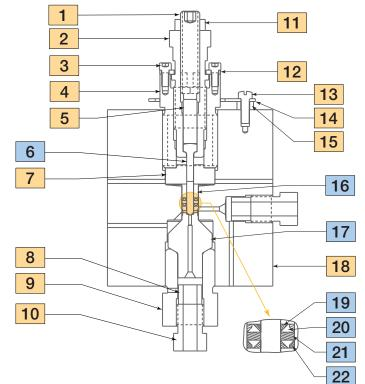
Valve Size		Inch	es	
valve Size	А	В	Screw Size	G
4 and 6	2.25	.22	#10-24	1.12
9	1.75	.22	#10-24	1.12



Needle Valve Panel Mount

# Material of Construction (150V):

Item #	Description	Material			
1	Hex Nut, 7/16-14	300 Series SS			
2	Stem Retainer	316 SS			
3	Stem Sleeve	AMPCO 45			
4	Packing Gland	MP35N			
5	Dowel Pin, 5/16"	Steel			
6	Stem	Tool Steel			
7	Packing Washer	E52100 Steel			
8	Collar	316 SS			
9	Seat Nut 630 SS				
10	Gland 316 SS				
11	Hex Nut, 7/16 - 14 300 Serie				
12	Stop Segment	Carbon Steel			
13	Screw, #10 300 Series				
14	Locking Device 302 SS				
15	Spacer 304 SS				
16	Bottom Washer	Tool Steel			
17	Seat	NI Maraging Steel			
18	Body, (5/16" 150VM shown)	4340			
19	Wedge Ring	Berylco			
20	Packing	PTFE			
21	Packing	Leather			
22	Wedge Ring Berylco				
Typical spare parts found in Repair Kits					



# Note:

150V Shutoff torque = 32 ft-lbf (Force in excess could damage stem) 150V Running torque - 26 ft-lbf

# Basic Repair Kits for 316 SS Material:

		Basic Rep	pair Kit for 316 SS Ma	terial	
Stem Type		Valve Type			
		100VM4 to 6	100VM9	150V	
2 Way Straight, 2 Way Angle 3 Way 2 On-Pressure, 3 Way 1 On-Pressure (All sizes)	VEE	R100VM407 R100VM507 R100VM607	R100VM907	N/A	
2 Way, Replaceable Seat and Stem	VEE	R100VM872	R100VM9872	R150V5072	

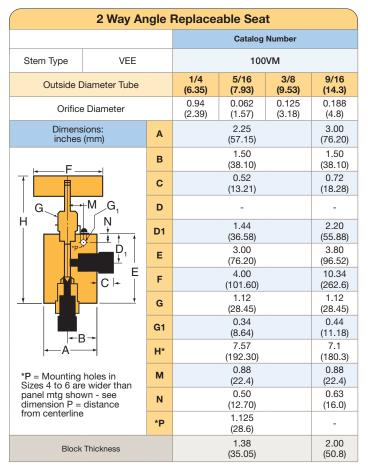
When ordering for valves bought with additional suffix options, please include those exact suffix codes when ordering repair kit. (Example: the stem for a manual valve is manufactured differently for a pneumatically actuated valve and the repair kit must include the exact actuator suffix codes).

Valve Manuals can be found on our website at www.Autoclave.com,

Connection, Running and Seating Torques can be found in the product manual or in our Tools and Installation Catalog Section.

# 100VM & 150V Series Dimensions:

2-Way Straight						
		Catalog Number				
Stem Type VEE		100VM				
Outside Diameter Tube		1/4 (6.35)	5/16 (7.93)	3/8 (9.53)	9/16 (14.3)	
Orifice	e Diameter		0.94 (2.39)	0.062 (1.57)	0.125 (3.18)	0.188 (4.8)
Dimens inches		Α		3.00 (76.20)		3.00 (76.20)
. , ,		В		1.50 (38.10)		1.50 (38.10)
F		С		0.52 (13.21)		0.75 (19.05)
G <sub>1</sub> M	→ M	D		1.75 (44.45)		2.68 (68.07)
HN	- G	D1		1.44 (36.58)		2.18 (55.37)
D_*P		E		2.25 (57.15)		3.50 (88.9
\*L	+ C +	F		4.00 (101.60)		10.34 (262.6)
A	B→	G		1.12 (28.45)		1.12 (28.45)
*P = Mounting		G1		0.34 (8.64)		0.44 (11.18)
Sizes 4 to 6 are panel mtg showdimension P =	wn - see	Н*		5.35 (136.00)		6.8 (172.7)
from centerline		М		0.88 (22.4)		0.88 (22.4)
		N		0.50 (12.70)		0.63 (16.0)
		*P		1.125 (28.6)		-
Block Thickness			1.38 (35.05)		2.00 (50.8)	



2 Way Angle Replaceable Seat (150V Valve only)				
		Catalog Number		
Stem Type VE	Ε	150V5072		
Outside Diameter Tube		5/16 (7.93)		
Orifice Diameter		0.062 (1.57)		
Dimensions: inches (mm)	А	3.75 (95.25)		
	В	1.88 (47.63)		
	С	0.52 (13.21)		
M G	D	2.25 (57.15)		
M G	D1	2.63 (66.80)		
↑ C	E	4.00 (101.60)		
H   H	Ė F	-		
D <sub>1</sub>	G	1.65 (41.91)		
<u> </u>	G1	-		
←B→   ← A Diameter →	Н*	7.12 (180.85)		
	М	1.25** (31.75)		
	N	-		
		**(2) 1/4"-20 mounting holes 180° apart and (1) locking device screw 90° apart		



# **Pneumatic Valve Actuators:**

The need to control process and vent valves from a remote location makes air operated valves a vital component to many processing operations. All Parker Autoclave Engineers' valves are available with piston type actuators. Five sizes of air actuators (light, mini-light, medium, heavy duty or extra heavy, single and double stage) are offered to meet the service requirements of Parker Autoclave Engineers' Low, Medium and High Pressure needle valves. Both air-to-open (normally closed) and air-to-close (normally open) designs are included in the product line. Optional air to open AND close actuators available upon request. Please see our Pneumatic Valve Actuator Brochure to help size the proper actuator for your application.



# **Electric Valve Actuators:**


Remotely controlling process flow at high pressure enhances safety and lowers labor costs. Parker Autoclave Engineers developed a flow control valve available in several models including weatherproof and explosionproof options.

The Electrically Actuated Shut-off/Flow Regulating Actuator (FRC Series) is available for most of our Needle Valves through 9/16" tubing size and up to 60,000 psi maximum pressure. Explosion proof version is rated for hydrogen service and can withstand wide process temperature ranges.

# Stem Options:


Most Parker Autoclave Engineers' valves are available with either Vee (on-off) or Regulating (Flow Control) Stems in our standard valve body seat or with our optional replaceable seat as shown below:

**VEE Stem** 



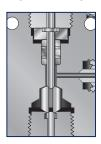
The Vee stem is used for direct on-off. metal-to-metal shut-off with quick-opening flow characteristics.

# **Regulating Stem**




In some applications, more precise flow control is required than is possible with a Vee stem. For these cases, Autoclave offers a non-rotating, two-piece regulating stem which can be used for both control and shut-off. While it is not as precise as the control associated with the MicroMetering stem, especially with smaller flows, it does offer substantially better control than the Vee stem.

# Replaceable Seat (with Vee Stem)



Replaceable seat option is only available with Right-Angle Style body. Replaceable seat is supplied as standard with an additional seat - rotate to use second side. Can be used with either stem type. Options include Stellite material or N-Dura coating to increase service life

# Valve Options: (For Actuator Options please reference specific Actuator brochure)



# **High/Low Temperature Extension:**

Required with extreme temperatures to remove packing from contact with flow stream.

**-HT** High Temperature (over 800°F (427°C))

**-LT** Low Temperature (under -100°F (-73°C))

Valve Series	Outside Diameter Tube Size (inches)	Dimensions "A" inches (mm)
30SC 30VM 40VM 43SC 60VM	1/4"	6.00 (152)
	3/8"	6.00 (152)
	9/16"	6.00 (152)
	1"	9.42 (239)
HT option code includ	es Graphite (-GY) packing	

LT option code includes Graphite (-GY) packing

LT option code includes 316 SS Trim material and PTFE packing



Stem extenders are offered for High and Low temperature operation or to extend through panel or barricade.

To order valve with Stem Extender, add "**ES-**" and length (6", 12", 18", 24") to beginning of valve part number e.g. ES12-60VM6071. Other lengths to special order.

To order Stem Extender only, provide valve model prefix e.g. ES12-60VM6. Handle not included – use same provided with original valve.



# Needle Valve Clam Shell Handle Lockout:

(order separately using part numbers shown below, padlock not included)

Clam Shell Handle locks are provided to lockout valves in open or closed position preventing unauthorized personnel from actuating valve during shutdown or emergency situations. This clamshell design is available in four (4) sizes dependent on handle length:

P/N AE004855 – 1" to 2.5" handle length P/N 90088 – 2.5" to 5.0" handle length P/N 90194 – 6.5" to 10" handle length P/N AE004350 – 8" to 13" handle length



# Parker Worldwide

# North America

**USA** – Corporate, Cleveland, OH Tel: +1 256 896 3000

**USA** – IPD, Huntsville, AL Tel: +1 256 881 2040 ipdcct@parker.com

**USA** – IPD, (Autoclave), Erie, PA Tel: +1 814 860 5700 ipdaecct@parker.com

**CA** – Canada, Grimsby, Ontario Tel +1 905-945-2274 ipd\_canada@parker.com

# **South America**

AR – Argentina, Buenos Aires Tel: +54 3327 44 4129 falecom@parker.com

BR – Brazil, Diadema, SP Diadema, SP Tel: +55 11 4360 6700 falecom@parker.com

CL - Chile, Santiago Tel: +56 (0) 2 2303 9640 falecom@parker.com

MX - Mexico, Toluca Tel: +52 722 275 4200 contacto@parker.com

# **Asia Pacific**

**AU** – Australia, Dandenong Tel: +61 (0)2 9842 5150 customer.service.au@parker.com

**CN** – China, Shanghai Tel: +86 21 2899 5000 INGtechnical.china@parker.com

**HK** – Hong Kong Tel: +852 2428 8008

IN - India, Mumbai Tel: +91 22 6513 7081-85

ID – Indonesia, Tangerang Tel: +62 2977 7900 parker.id@parker.com

JP – Japan, Tokyo Tel: +(81) 3 6365 4020 infophj@parker.com

KR - South Korea, Seoul Tel: +82 2 559 0400 parkerkr@parker.com

MY - Malaysia, Selangor Tel: +603 784 90 800 parkermy@parker.com

SG - Singapore, Tel: +65 6887 6300 parkers@parker.com

**TH** – Thailand, Bangkok Tel: +66 2 186 7000 phthailand@parker.com

**TW** – Taiwan, Taipei Tel: +886 2 2298 8987 enquiry.taiwan@parker.com

VN – Vietnam, Hochi Minh City Tel: +848 382 508 56 parker\_viet@parker.com

# **Europe, Middle East, Africa**

AE - UAE, Dubai Tel: +971 4 812 7100 parker.me@parker.com

AT – Austria, Wiener Neustadt Tel: +43 (0)2622 23501-0 parker.austria@parker.com

AT – Eastern Europe, Wiener Neustadt Tel: +43 (0)2622 23501 900 parker.easteurope@parker.com

**AZ** – Azerbaijan, Baku Tel: +994 50 2233 458 parker.azerbaijan@parker.com

**BE/LU** – Belgium, Nivelles Tel: +32 (0)67 280 900 parker.belgium@parker.com

**BG** – Bulgaria, Sofia Tel: +359 2 980 1344 parker.bulgaria@parker.com

**BY** – Belarus, Minsk Tel: +48 (0)22 573 24 00 parker.belarus@parker.com

CH – Switzerland, Etoy Tel: +41 (0) 21 821 87 00 parker.switzerland@parker.com

CZ - Czech Republic, Klecany Tel: +420 284 083 111 parker.czechrepublic@parker.com

**DE** – Germany, Kaarst Tel: +49 (0)2131 4016 0 parker.germany@parker.com

**DK** – Denmark, Ballerup Tel: +45 43 56 04 00 parker.denmark@parker.com ES - Spain, Madrid
Tel: +34 902 33 00 01
parker.spain@parker.com

FI – Finland, Vantaa Tel: +358 (0)20 753 2500 parker.finland@parker.com

FR - France, Contamine s/Arve Tel: +33 (0)4 50 25 80 25 parker.france@parker.com

**GR** – Greece, Athens Tel: +30 210 933 6450 parker.greece@parker.com

**HU** – Hungary, Budapest Tel: +36 223 885 470 parker.hungary@parker.com

IE – Ireland, Dublin Tel: +353 (0)1 466 6370 parker.ireland@parker.com

IT – Italy, Corsico (MI) Tel: +39 02 45 19 21 parker.italy@parker.com

**KZ** – Kazakhstan, Almaty Tel: +7 7273 561 000 parker.easteurope@parker.com

**NL** – The Netherlands, Oldenzaal Tel: +31 (0)541 585 000 parker.nl@parker.com

NO – Norway, Stavanger Tel: +47 66 75 34 00 parker.norway@parker.com

PL - Poland, Warsaw Tel: +48 (0)22 573 24 00 parker.poland@parker.com PT - Portugal, Leca da Palmeira Tel: +351 22 999 7360 parker.portugal@parker.com

RO – Romania, Bucharest Tel: +40 21 252 1382 parker.romania@parker.com

RU - Russia, Moscow Tel: +7 495 645-2156 parker.russia@parker.com

SE – Sweden, Spånga Tel: +46 (0)8 59 79 50 00 parker.sweden@parker.com

**SK** – Slovakia, Banská Bystrica Tel: +421 484 162 252 parker.slovakia@parker.com

**SL** – Slovenia, Novo Mesto Tel: +386 7 337 6650 parker.slovenia@parker.com

TR – Turkey, Istanbul Tel: +90 216 4997081 parker.turkey@parker.com

**UA** – Ukraine, Kiev Tel: +48 (0)22 573 24 00 parker.ukraine@parker.com

**UK** – United Kingdom, Warwick Tel: +44 (0)1926 317 878 parker.uk@parker.com

**ZA** – South Africa, Kempton Park Tel: +27 (0)11 961 0700 parker.southafrica@parker.com

# ! CAUTION!

Do not mix or interchange component parts or tubing with those of other manufacturers. Doing so is unsafe and will void warranty.

Parker Autoclave Engineers Valves, Fittings, and Tools are not designed to interface with common commercial instrument tubing and are designed to only connect with tubing manufactured to Parker Autoclave Engineers AES specifications. Failure to do so is unsafe and will void warranty.

# WARNING

FAILURE, IMPROPER SELECTION OR IMPROPER USE OF THE PRODUCTS AND/OR SYSTEMS DESCRIBED HEREIN OR RELATED ITEMS CAN CAUSE DEATH, PERSONAL INJURY AND PROPERTY DAMAGE.

This document and other information from Parker Hannifin Corporation, its subsidiaries and authorized distributors provide product and/or system options for further investigation by users having technical expertise. It is important that you analyze all aspects of your application and review the information concerning the product or system in the current product catalog. Due to the variety of operating conditions and application and review the information concerning the product or system in the current product catalog. Due to the variety of operating conditions and applications for these products or systems, the user, through its own analysis and testing, is solely responsible for making the final selection of the products and systems and assuring that all performance, safety and warning requirements of the application are met. The products described herein, including without limitation, product features, specifications, designs, availability and pricing, are subject to change by Parker Hannifin Corporation by users having technical expertise. It is important that you analyze all aspects of your application by users having technical expertise. It is important that you analyze all aspects of your application by users having technical expertise. It is important that you analyze all aspects of your application by users having the product and/or system options for further investigation by users having the product and/or system options for further investigation by users having the product and/or system options for further investigation by users having the product and/or system options for further investigation by users having the product and/or system options for further investigation by users having the product and/or system options for further investigation by users having the product and/or system options for further investigation by users having the product and/or system options for further investigation by users having the product and/or system options for further investigation by users having the product and/or

# Offer of Sale

The items described in this document are available for sale by Parker Hannifin Corporation, its subsidiaries or its authorized distributors. Any sale contract entered by Parker will be governed by the provisions stated in Parker's standard terms and conditions of sale (copy available upon request).

©2022 Parker Hannifin Corporation | Autoclave Engineers is a registered trademark of the Parker Hannifin Corporation



Literature #: 02-0113SE

August 2022





Instrumentation Products Division Autoclave Engineers Operation 8325 Hessinger Drive Erie, PA 16509-4679 Tel: 814 860 5700 Fax: 814 860 5811 www.autoclave.com www.parker.com/jpd Instrumentation Products Division Division Headquarters 1005 A Cleaner Way Huntsville, AL 35805 USA Tel: 256 881 2040 Fax: 256 881 5072 Parker Hannifin Manufacturing Ltd. Instrumentation Products Division, Europe Riverside Road Pottington Business Park Barnstaple, UK, EX31 1NP, UK Tel: 44 1271 313131 Fax: 44 1271 373636