Needle Valve Block and Bleed



Pressure to 20,000 psi (1379 bar)

Principle of Operation:

Parker Autoclave Engineers series MVBB block and bleed valve is a two stem manifold valve providing an economical and convenient method of blocking, bleeding and calibrating pressure transmitters and gauges. The valve utilizes the mini valve packing and stem design making it compact and easy to use. The valve can be surface or panel mounted for safe operation. In addition, manifold style valves reduce the number of fittings and space required for installation.

Block and Bleed MVBB Valve Features:

- MVBB Series valve design provides large valve performance in a small package
- Tubing sizes: 1/4" and 3/8"
- Rising stem/barstock body design
- Metal-to-metal seating achieves bubble-tight shut-off, longer stem/seat life in abrasive flow, greater durability for repeated on/off cycles and excellent corrosion resistance
- Cold-worked type 316 stainless steel body with stainless steel packing gland. Stem and seat are cold-worked type 316 stainless steel
- PTFE encapsulated packing provides dependable stem and body sealing
- Stem and packing gland design have been selected to achieve extended thread cycle life and reduced handle torque

Parker Autoclave Engineers valves are complemented by a complete line of fittings, tubings and accessories. The MVBB Series uses Parker Autoclave Engineers' medium pressure connections. This coned and threaded connection provides a reliable bubble-tight seal for dependable performance in gas or liquid service.

All Parker Autoclave Engineers products are designed in accordance with ASME B31.3 Chapter IX High Pressure Piping standards.



ENGINEERING YOUR SUCCESS.

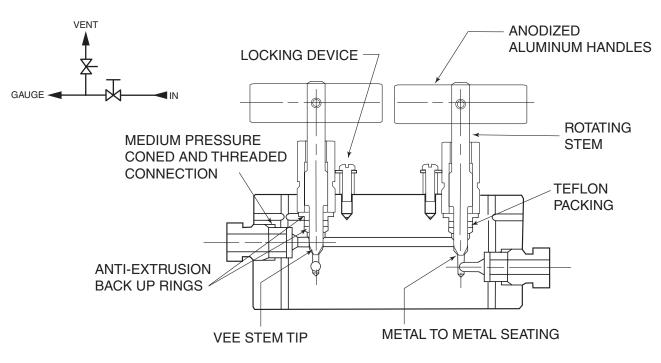
Block & Bleed MVBB Series: Pressures to 20,000 psi (1379 bar)



Tube Outside Diameter Size (inches)	Connection Type	Orifice Size Inches (mm)	Rated C _v *	Pressure Rating psi (bar) @Room Temperature**
1/4	SF250CX	0.093 (2.36)	0.20	20,000 (1379)
3/8	SF375CX	0.093 (2.36)	0.20	20,000 (1379)
NL I				

Notes

** For complete temperature ratings see pressure/temperature rating guide in Technical Information section.



To ensure proper fit use Parker Autoclave tubing

Valve Options:

Extreme Temperatures

Standard Parker Autoclave Engineers valves with PTFE packing may be operated to 450°F (232°C). High temperature packing is available for service from 0°F (-17.8°C) to 800°F (427°C) by adding the following suffixes to catalog order number.

- **TG** Standard valve with PTFE glass packing to 600°F (316°C)
- GY Standard valve with graphite braided yarn packing to 800°F (427°C)
- B Standard valve with cryogenic trim materials and PTFE packing to -100°F (-73°C)

For additional valve options, contact your Sales Representative.

Note: Refer to the Tools, Installation, Operation and Maintenance section for proper maintenance procedures.

Ordering Guide:

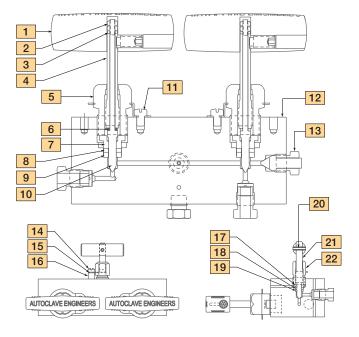
For complete information on available stem types, optional connections and additional valve options, see Needle Valve Options section or contact your Sales Representative. MVBB Series valves are furnished complete with connection components, unless otherwise specified.

Building a Part Number: Example: 20VMBB4						
Example Part Number:		20VMBB		4		XX
Ordering Parameters/Options:		Valve Series		Outside Diameter Tube Size		Options
Table Reference: (see below)		A		В		С

A - Valve Series		E - Options		
20VMBB Block and Bleed VMBB Series Needle Valve			For extreme temperatures and other options, see Valve Options.	
		TG	Standard Valve with PTFE glass packing	
B - Outside Diameter Tube Size		GY	Standard valve with Graphite braided yarn packing	
4	1/4"		1	
6	3/8"			

Material of Construction:

Item #	Description	Material			
1	Hex Nut	300 Series SS			
2	Stem Sleeve	K-Monel			
3	Thrust Washer	17-4 PH			
4	Packing Washer	AMPCO 45			
5	Bottom Washer	316 SS			
6	Stem Head	MP35N			
7	Thrust Washer	17-4 PH			
8	Upper Stem (1" 20DV shown)	MP35N			
9	Groove Pin	300 Series SS			
10	Packing	PTFE			
11	Lower Stem	MP35N			
12					
13					
14					
15					
16					
17					
18					
19					
20					
21					
22					
	Typical spare parts found in Repair Kits				



Basic Repair Kits for 316 SS Material:

		Basic Repair Kit fo	or 316 SS Material
Stem Type		1/4"	3/8"
MVBB Vee Strem VEE		R20MVBB	R20MVBB
Consult your Parker Autoclave Engineers representative for other kit numbers, body part numbers, and pricing. Visit www.autoclave.com for product Operation manuals.			



3

Block and Bleed MVBB Series Dimensions:

Block and Bleed - MVBB			
		Catalog Number	Catalog Number
Stem Type VEE		20MVBB4	20MVBB6
Outside Diameter Tube		1/4 (6.35)	3/8 (9.53)
Orifice Diameter		0.094 (2.39)	0.094 (2.39)
Dimensions: inches (mm)	A	3.50 (88.90)	3.88 (98.60)
$ \longleftarrow M \longrightarrow \bigstar N \rightarrow$	в	0.813 (20.65)	1.00 (25.40)
G1 t t	с	0.38 (9.65)	0.44 (11.10)
	D	0.625 (15.88)	0.625 (15.88)
	D1	0.938 (23.83)	0.938 (23.83)
	E	1.50 (38.10)	1.50 (38.10)
	F	1.75 (44.45)	1.75 (44.45)
	G	0.63 (15.88)	0.63 (15.88)
	G1	0.281 (7.14)	0.281 (7.14)
	H*	2.94 (74.68)	2.94 (74.68)
	м	2.50 (63.50)	2.88 (73.15)
	N	0.485 (12.32)	0.50 (12.70)
	ο	1.63 (41.40)	1.63 (41.40)
$\begin{array}{c c c c c c c c c c c c c c c c c c c $	Р	.500 (12.70)	.500 (12.70)
	Q	2.625 (66.68)	2.625 (66.68)
Block Thickness		0.75 (19.05)	0.75 (19.05)

G - Packing Gland mounting hole drill size • G1 - Bracket mounting hole size • H* - Dimension is with stem in closed position Panel mounting drill size: 0.22" all valves • All dimensions for reference only and subject to change • For prompt service, Parker Autoclave stocks select products. Consult factory.



4

NOTES:



Valve Options: (For Actuator Options please reference specific Actuator brochure)



Pneumatic Valve Actuators:

The need to control process and vent valves from a remote location makes air operated valves a vital component to many processing operations. All Parker Autoclave Engineers' valves are available with piston type actuators. Five sizes of air actuators (light, mini-light, medium, heavy duty or extra heavy, single and double stage) are offered to meet the service requirements of Parker Autoclave Engineers' Low, Medium and High Pressure needle valves. Both air-to-open (normally closed) and air-to-close (normally open) designs are included in the product line. Optional air to open AND close actuators available upon request. Please see our Pneumatic Valve Actuator Brochure to help size the proper actuator for your application.



Electric Valve Actuators:

Remotely controlling process flow at high pressure enhances safety and lowers labor costs. Parker Autoclave Engineers developed a flow control valve available in several models including weatherproof and explosionproof options.

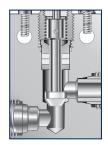
The Electrically Actuated Shut-off/Flow Regulating Actuator (FRC Series) is available for most of our Needle Valves through 9/16" tubing size and up to 60,000 psi maximum pressure. They are available in all body patterns except 3-Way / 2-Stem Manifold, and can withstand wide process temperature ranges.

Please consult the appropriate needle valve brochure for information on valve options, ratings, flow coefficient, body dimensions, and other specifications.

Stem Options:


Most Parker Autoclave Engineers' valves are available with either Vee (on-off) or Regulating (Flow Control) Stems in our standard valve body seat or with our optional replaceable seat as shown below:

VEE Stem



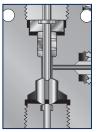
The Vee stem is used for direct on-off, metal-to-metal shut-off with quick-opening flow characteristics.

Regulating Stem




In some applications, more precise flow control is required than is possible with a Vee stem. For these cases, Autoclave offers a non-rotating, two-piece regulating stem which can be used for both control and shut-off. While it is not as precise as the control associated with the MicroMetering stem, especially with smaller flows, it does offer substantially better control than the Vee stem.

Replaceable Seat (with Vee Stem)



Replaceable seat option is only available with Right-Angle Style body. Replaceable seat is supplied as standard with an additional seat - rotate to use second side. Can be used with either stem type. Options include Stellite material or N-Dura coating to increase service life.

Valve Options: (For Actuator Options please reference specific Actuator brochure)



High/Low Temperature Extension:

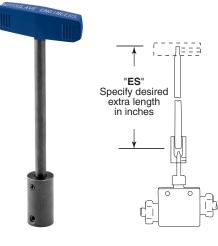
Not typically needed for 10V/SW Series valves as temperature range does not exceed the barriers below, but option is shown for consideration.

- -HT High Temperature (over 800°F (427°C))
- -LT Low Temperature (under -100°F (-73°C))

Valve Series	Outside Diameter Tube Size (inches)	Dimensions "A" inches (mm)		
10V & SW	1/8"	5.38 (137)		
(this option	1/4"	5.50 (140)		
not typically needed)	3/8"	5.50 (140)		
	9/16"	6.31 (160)		
LIT antian and a includes Overhite (CV) packing				

HT option code includes Graphite (-GY) packing

LT option code includes 316 SS Trim material and PTFE packing



ES Stem Extender:

Stem extenders are offered for High and Low temperature operation or to extend through panel or barricade.

To order valve with Stem Extender, add "**ES-**" and length (6", 12", 18", 24") to beginning of valve part number e.g. ES12-20SM6071. Other lengths to special order.

To order Stem Extender only, provide valve model prefix e.g. ES12-20SM6. Handle not included – use same provided with original valve.



Needle Valve Clam Shell Handle Lockout:

(order separately using part numbers shown below, padlock not included)

Clam Shell Handle locks are provided to lockout valves in open or closed position preventing unauthorized personnel from actuating valve during shutdown or emergency situations. This clamshell design is available in four (4) sizes dependent on handle length:

P/N AE004855 – 1" to 2.5" handle length P/N 90088 – 2.5" to 5.0" handle length P/N 90194 – 6.5" to 10" handle length P/N AE004350 – 8" to 13" handle length



Parker Worldwide

AE – UAE, Dubai Tel: +971 4 8875600 parker.me@parker.com

AR – Argentina, Buenos Aires Tel: +54 3327 44 4129 falecom@parker.com

AT – Austria, Wiener Neustadt Tel: +43 (0)2622 23501-0 parker.austria@parker.com

AT – Eastern Europe, Wiener Neustadt Tel: +43 (0)2622 23501 970 parker.easteurope@parker.com

AU – Australia, Dandenong Tel: +61 (0)3 9768 5555 customer.service.au@parker.com

AZ – Azerbaijan, Baku Tel: +994 50 2233 458 parker.azerbaijan@parker.com

BE/LX – Belgium, Nivelles Tel: +32 (0)67 280 900 parker.belgium@parker.com

BR – Brazil, Sao Jose dos Campos Tel: +55 12 4009 3504 falecom@parker.com

BY – Belarus, Minsk Tel: +375 17 209 9399 parker.belarus@parker.com

CA – Canada, Grimsby, Ontario Tel +1 905-945-2274 ipd_canada@parker.com

CH – Switzerland, Etoy Tel: +41 (0) 21 821 02 30 parker.switzerland@parker.com CL – Chile, Santiago Tel: +56 (0) 2 2303 9640 falecom@parker.com

CN – China, Shanghai Tel: +86 21 2899 5000 INGtechnical.china@parker.com

CZ – Czech Republic, Klecany Tel: +420 284 083 111 parker.czechrepublic@parker.com

DE – Germany, Kaarst Tel: +49 (0)2131 4016 0 parker.germany@parker.com

DK – Denmark, Ballerup Tel: +45 43 56 04 00 parker.denmark@parker.com

ES – Spain, Madrid Tel: +34 902 33 00 01 parker.spain@parker.com

FI – Finland, Vantaa Tel: +358 (0)20 753 2500 parker.finland@parker.com

FR – France, Contamine s/Arve Tel: +33 (0)4 50 25 80 25 parker.france@parker.com

GR – Greece, Athens Tel: +30 210 933 6450 parker.greece@parker.com

HU – Hungary, Budapest Tel: +36 1 220 4155 parker.hungary@parker.com

ID – Indonesia, Tangerang Tel: +62 (0)21 7588 1906

parker.id@parker.com

IE – Ireland, Dublin Tel: +353 (0)1 466 6370 parker.ireland@parker.com

IN – India, Mumbai Tel: +91 22 6513 7081-85

IT – Italy, Corsico (MI) Tel: +39 02 45 19 21 parker.italy@parker.com

JP – Japan, Tokyo Tel: +(81) 3 6408 3900 infophj@parker.com

KR – South Korea, Seoul Tel: +82 2 559 0400 parkerkr@parker.com

KZ – Kazakhstan, Almaty Tel: +7 7272 505 800 parker.easteurope@parker.com

LV – Latvia, Riga Tel: +371 6 745 2601 parker.latvia@parker.com

MX – Mexico, Toluca Tel: +52 722 275 4200 contacto@parker.com

MY – Malaysia, Selangor Tel: +603 784 90 800 parkermy@parker.com

NL – The Netherlands, Oldenzaal Tel: +31 (0)541 585 000 parker.nl@parker.com

NO – Norway, Stavanger Tel: +47 (0)51 826 300 parker.norway@parker.com **NZ** – New Zealand, Mt Wellington Tel: +64 9 574 1744

PL – Poland, Warsaw Tel: +48 (0)22 573 24 00 parker.poland@parker.com

PT – Portugal, Leca da Palmeira Tel: +351 22 999 7360 parker.portugal@parker.com

RO – Romania, Bucharest Tel: +40 21 252 1382 parker.romania@parker.com

RU – Russia, Moscow Tel: +7 495 645-2156 parker.russia@parker.com

SE – Sweden, Spånga Tel: +46 (0)8 59 79 50 00 parker.sweden@parker.com

SG – Singapore, Tel: +65 6887 6300 parkersg@parker.com

SK – Slovakia, Banská Bystrica Tel: +421 484 162 252 parker.slovakia@parker.com

SL – Slovenia, Novo Mesto Tel: +386 7 337 6650 parker.slovenia@parker.com

TH – Thailand, Bangkok Tel: +66 2 186 7000 phthailand@parker.com

TR – Turkey, Istanbul Tel: +90 216 4997081 parker.turkey@parker.com TW – Taiwan, Taipei Tel: +886 2 2298 8987 enquiry.taiwan@parker.com

UA – Ukraine, Kiev Tel: +380 44 494 2731 parker.ukraine@parker.com

UK – United Kingdom, Warwick Tel: +44 (0)1926 317878 parker.uk@parker.com

USA – IPD, Huntsville Tel: +1 256 881 2040 ipdcct@parker.com

USA – Autoclave Engineers, Erie Tel: +1 814 860 5700 ipdaecct@parker.com

VN – Vietnam, Hochi Minh City Tel: +84 (0)8337 546 51 parker_viet@parker.com

ZA – South Africa, Kempton Park Tel: +27 (0)11 961 0700 parker.southafrica@parker.com

! CAUTION !

Do not mix or interchange component parts or tubing with those of other manufacturers. Doing so is unsafe and will void warranty.

Parker Autoclave Engineers Valves, Fittings, and Tools are not designed to interface with common commercial instrument tubing and are designed to only connect with tubing manufactured to Parker Autoclave Engineers AES specifications. Failure to do so is unsafe and will void warranty.

WARNING

FAILURE, IMPROPER SELECTION OR IMPROPER USE OF THE PRODUCTS AND/OR SYSTEMS DESCRIBED HEREIN OR RELATED ITEMS CAN CAUSE DEATH, PERSONAL INJURY AND PROPERTY DAMAGE.

This document and other information from Parker Hannifin Corporation, its subsidiaries and authorized distributors provide product and/or system options for further investigation by users having technical expertise. It is important that you analyze all aspects of your application and review the information concerning the product or system in the current product catalog. Due to the variety of operating conditions and applications for these products or systems, the user, through its own analysis and testing, is solely responsible for making the final selection of the products and systems and assuring that all performance, safety and warning requirements of the application are met. The product described herein, including without limitation, product features, specifications, designs, availability and pricing, are subject to change by Parker Hannifin Corporation and its subsidiaries at any time without notice.

Offer of Sale

The items described in this document are available for sale by Parker Hannifin Corporation, its subsidiaries or its authorized distributors. Any sale contract entered by Parker will be governed by the provisions stated in Parker's standard terms and conditions of sale (copy available upon request).

©2018 Parker Hannifin Corporation | Autoclave Engineers is a registered trademark of the Parker Hannifin Corporation

Autoclave Engineers Literature #: 02-0116SE

March 2018



Instrumentation Products Division Autoclave Engineers Operation 8325 Hessinger Drive Erie, PA 16509-4679 Tel: 814 860 5700 Fax: 814 860 5811 www.autoclave.com www.autoclave.com

ISO-9001 Certified

Instrumentation Products Division Autoclave Engineers Operation, Houston 15340 Vantage Parkway, East Houston, TX 77032 Tel: 281 987 3828 Fax: 281 987 2318 Parker Hannifin Manufacturing Ltd. Instrumentation Products Division, Europe Riverside Road Pottington Business Park Barnstaple, UK, EX31 1NP, UK Tel: 44 1271 313131 Fax: 44 1271 373636



Ellerature #. 02-01103E

0116SE March